PART NUMBER DATA SHEET

EA5070JA12-27.000M 🗠





ITEM DESCRIPTION

Solderability

Vibration

Temperature Cycling

Quartz Crystal Resonator 5.0mm x 7.0mm x 1.3mm 4 Pad Ceramic Surface Mount (SMD) 27.000MHz ±15ppm at 25°C, ±30ppm over -40°C to +85°C 12pF Parallel Resonant

ELECTRICAL SPECIFICATIONS	
Nominal Frequency	27.000MHz
Frequency Tolerance/Stability	±15ppm at 25°C, ±30ppm over -40°C to +85°C
Aging at 25°C	±3ppm/year Maximum
Load Capacitance	12pF Parallel Resonant
Shunt Capacitance	7pF Maximum
Equivalent Series Resistance	30 Ohms Maximum
Mode of Operation	AT-Cut Fundamental
Drive Level	50µWatts Maximum
Spurious Response	-3dB Minimum (Measured from Fo to Fo +5000ppm)
Storage Temperature Range	-40°C to +85°C
Insulation Resistance	500 Megaohms Minimum (Measured at 100Vdc)
ENVIRONMENTAL & MEC	HANICAL SPECIFICATIONS
ESD Susceptibility	MIL-STD-883, Method 3015, Class 1, HBM: 1500V
Fine Leak Test	MIL-STD-883, Method 1014, Condition A
Flammability	UL94-V0
Gross Leak Test	MIL-STD-883, Method 1014, Condition C
Mechanical Shock	MIL-STD-883, Method 2002, Condition B
Moisture Resistance	MIL-STD-883, Method 1004
Moisture Sensitivity	J-STD-020, MSL 1
Resistance to Soldering Heat	MIL-STD-202, Method 210, Condition K
Resistance to Solvents	MIL-STD-202, Method 215

SHENZHEN YIJIN ELECTRONICS CO: LTD TEL: 0755-27876565

MIL-STD-883, Method 2003

MIL-STD-883, Method 1010, Condition B

MIL-STD-883, Method 2007, Condition A

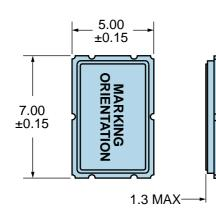
18924600166 QQ: 857950243 <u>http://www.vc-tcxo.com</u>

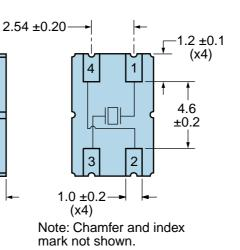
PART NUMBER DATA SHEET



EA5070JA12-27.000M 🗠

MECHANICAL DIMENSIONS (all dimensions in millimeters)

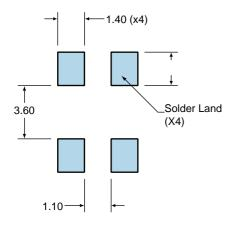




PIN	CONNECTION
1	Crystal
2	Cover/Ground
3	Crystal
4	Cover/Ground
LINE	MARKING
LINE 1	MARKING E27.00 E=Ecliptek Designator

Suggested Solder Pad Layout

All Dimensions in Millimeters



All Tolerances are ±0.1

SHENZHEN YIJIN ELECTRONICS CO: LTD TEL: 0755-27876565

18924600166 QQ: 857950243 http://www.vc-tcxo.com