

Quartz Crystal Ceramic SMD





7.0 x 5.0mm Ceramic SMD

Product Features

- Rugged AT-cut crystal construction
- Extremely compact SMD package
- Available on tape & reel; 16mm tape, 1000 units per reel
- FP: Lead-free and RoHS / Green compliant

Product Description

The 4-pad FP Series seam seal devices incorporate a sub-miniature AT-cut strip crystal resonator housed in a 7.0 x 5.0mm ceramic package. These compact crystals are ideal for surface mounting in densely-populated PCB applications.

Applications

Ideally suited for disc drives, PCMCIA, PCs and hand-held products.

Frequency Range:

- •6.0000 MHz to 56.0000 MHz (Fundamental)
- •30.0000 MHz to 125.0000 MHz (3rd Overtone)

Characteristics at 25°C ±2°C:

- Frequency Calibration Tolerance: ±10ppm, ±20ppm, or ±30ppm
- Load Capacitance: 8 to 32pF or Series Resonance
- Effective Series Resistance (ESR):

Fundamental: 20 to 120Ω max depending on frequency 3rd Overtone: 50 to 80Ω max depending on frequency

- Drive Level: $10\mu W$ typ. $(500\mu W \text{ max})$
- •Shunt Capacitance: 7pF max

Temperature Range:

- \bullet Operating: -20 to +70 °C or -40 to +85 °C
- •Storage: -55 to +125°C

Temperature Stability:

- ± 10 ppm, ± 20 ppm, ± 30 ppm, or ± 50 ppm (-20 to +70°C)
- ± 30 ppm, or ± 50 ppm (-40 to +85°C)

Aging at 25°C, First Year:

• ±3ppm Max

Reflow Temperature:

•260°C Max, 10 seconds Max

Mechanical:

- •Shock: ±5ppm max after 3 drops from 75cm onto a hard wooden board
- Solderability: JESD22-B102-D Method 2 (Preconditioning E)
- •Vibration: ±5ppm max sine vibration 10~55Hz, sweep period 1-2 minutes, amplitude 1.5mm, 3 mutually perpendicular planes each 1 hour
- Solvent Resistance: MIL-STD-202, Method 215
- Resistance to Soldering Heat: J-STD-020C Table 5-2 Pb-free devices (3 cycles max)

SHENZHEN YIJIN ELECTRONICS CO: LTD TEL: 0755-27876565

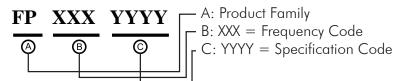
18924600166 QQ: 857950243 http://www.vc-tcxo.com

FP Series Quartz Crystal Legacy NKS7 Series | 7.0 x 5.0mm

Environmental:

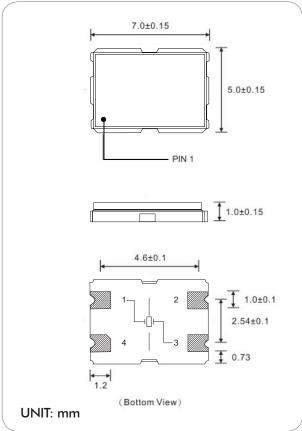
- Gross Test Leak: MIL-STD-883, Method 1014, Condition C
- Fine Test Leak: MIL-STD-883, Method 1014, Condition A2
- •Thermal Shock: MIL-STD-883, Method 1011, Condition A
- Moisture Resistance: MIL-STD-883, Method 1004

Part Ordering Information:

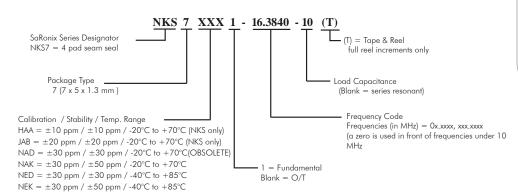


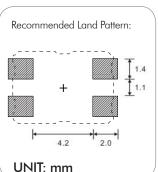
Following the above format, Saronix-eCera part numbers will be assigned upon confirmation of exact customer requirements.

Mechanical Drawings:



Legacy Ordering Information - For Reference Only:





Part Number Example:

 $Spec: Freq\ 8.1234 MHz,\ \pm 30 ppm\ calib,\ \pm 30 ppm\ stab,\ -20\ to\ +70 ^{\circ}C,\ 16 pF,\ T\&R = NKS7NAD1-08.1234-16 (T)$

SHENZHEN YIJIN ELECTRONICS CO: LTD TEL: 0755-27876565

18924600166 QQ: 857950243 http://www.vc-tcxo.com