

X3 Type


1.6 x 1.2 mm SMD Crystal

FEATURE

- Typical 1.6 x 1.2 x 0.35 mm ultra thin ceramic package.
- 8 mm width Tape & Reel package for automatic assembly.
- Tight tolerance 10 ppm available.

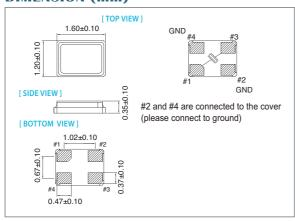
TYPICAL APPLICATION

- Bluetooth, Mobile phone, Wireless LAN.
- Office Automation
- Audio & Video

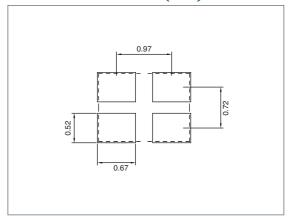


RoHS Compliant

DIMENSION (mm)



SOLDER PAD LAYOUT (mm)



ELECTRICAL SPECIFICATION

Parameter	Min.	Typical	Max.	Unit
Storage Temp. Range	-40	-	125	°C
Standard Frequency	26,40			MHz
Level of Drive	-	10	200	μW
Shunt Capacitance (C0)	-	-	3.0	pF
Insulation Resistance	500MΩ @ DC100V	-	-	
Aging	±1.0 to ±3.0			ppm/year

Standard frequencies are frequencies which the crystal has been designed and does not imply a stock position.

EQUIVALENT SERIES RESISTANCE(ESR)

Frequency Range	MODE	E.S.R.	
24 MHz≦ Fo≦ 40 MHz	A1	<150 Ω	
40 MHz < Fo ≦ 54 MHz	A1	<100 ♀	

FREQ. STABILITY vs. TEMP. RANGE

ppm Temp.(°C)	±5	±10	±15
-10 ~ +60	Δ	0	0
-20 ~ +70	×	Δ	0
-40 ~ +85	×	×	Δ

^{*} O: Available \(\triangle : Conditional \) X: Not available

FREQ. STABILITY vs. WIDE TEMP. RANGE

ppm				
Temp.(°C)	±15	±20	±30	±50
-40 ~ +105	Δ	0	0	0
-40 ~ +125	×	×	Δ	0

^{*} O: Available \(\triangle : Conditional \) X: Not available