
SMD Crystal Unit

FCX-06









◆ FEATURES

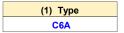
- AT-cut crystal unit / frequency range 16 ~ 90 MHz.
- $2.0 \times 1.6 \times 0.5$ mm Max. / 5.6 mg.
- Supports the low frequency from 16 MHz.
- Frequency tolerance ±7 ppm available.
- Automotive operating temperature range -40 ~ +125°C available.
- Ceramic with metal lid sealed by patented Electron-Beam-Soldering.
- One of the best-selling models of our products.

APPLICATIONS

Smartphones, wireless-modules, wearable devices, in-vehicle units.

◆ STANDARD SPECIFICATIONS / ORDERING INFORMATION

16000 060 **Ordering Number (Sample):** C₆A (3)(6)



(2) Nominal Frequency	
16.000 ~ 90.000 MHz	e.g. 16.000 MHz = 16000

(3) Load C	apacitance
5.0, 6.0, 7.0 pF*1	e.g. 6.0 pF = 060

*1 Other capacitances available

(4) Frequency Tolerance @ 25°C	
±7 ppm	Α
±10 ppm	В
±15 ppm	С
±20 ppm	D
±30 ppm	E
±50 ppm	F
Other	N

(5)	Frequency Temperature Characteristics (with reference to 25°C)				
Operating					
Temperature	±10 ppm	±15 ppm	±20 ppm	±30 ppm	±50 ppm
-20 ~ +70°C	P1	P2	P3	P4	P5
-30 ~ +85°C	Q1	Q2	Q3	Q4	Q5
-40 ~ +85°C	-	R2	R3	R4	R5
-40 ~ +105°C	-	-	-	S4	S5
-40 ~ +125°C	-	-	-	-	T5
Other			NN		

(6) Equivalent Series Resistance	
16 ~ 23 MHz: 100Ω Max.	100
23 ~ 40 MHz: 60Ω Max.	060
40 ~ 90 MHz: 50Ω Max.	050
Other	NNN

(7) Storage Temperature*2	
-40 ~ +85°C	G
-40 ~ +105°C	Н
-55 ~ +125°C	J
Other	N
*2 Not applicable to packing materials	

(8) Tape & Reel (φ180 mm)	
3000 pcs/reel	X
Other	N

(As needed)
Drive Level
200 μW Max.

(9) RIVER Use Only

- The codes for the Ordering Number are indicated in blue, and the specifications are described in black.
- Not all combinations of options are available as standard.
- AEC-Q200 complaint spec available upon request.
- For specifications that include "Overall Frequency-Tolerance", please select "N" for the (4) Frequency Tolerance and let us know your specific requirements.

#2

 0.6 ± 0.1

(C0.2)

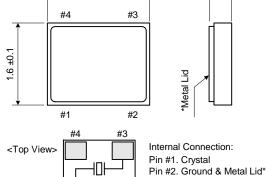
(0.7)

 0.6 ± 0.1

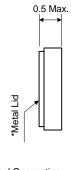
For specifications other than those above, please contact our sales / website and let us know your specific requirements.

 0.5 ± 0.1

OUTLINE DEMENSIONS



2.0 ±0.1





Pin #3. Crystal Pin #4. Ground & Metal Lid*

◆ LAND PATTERN

Unit: mm

